

TOOLING ALLOYS SPECIAL STEELS EUROPE

New since 1701 Zapp Precision Metals GmbH





MATURE SOLUTIONS FOR COLD WORKING APPLICATIONS

Zapp Precision Metals GmbH is the worldwide leading distributor of powder metallurgical tool steels for cold working applications. An intelligent material selection can result in considerable productivity improvements. Especially the use of powder metallurgical tool steels lead due to their special properties such as wear resistance, toughness and compression strength to a reduction of production costs.

Zapp special steels comprise several conventional and powder metallurgical tool steels for demanding cold working applications. If high toughness, high wear resistance and/or high compression strength is required, Zapp special steels deliver unbeatable results.

All here presented steels can be PVD coated with reducing the hardness after tempering.

US 2000

Heavy-duty, conventional 8% Chromium steel with a very good cost-performance ratio

- _typical hardness of 60 to 62 HRc
- _maximum hardness up to 63 HRc
- _higher toughness than 1.2379 and 1.3343

Z-TUFF PM

Highly-ductile, low-alloyed PM steel for demanding applications

- _ typical hardness of 60 to 62 HRc
- _ maximum hardness up to 62 HRc

Z-WEAR PM

Wear and compression resistant PM steel

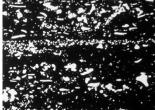
- _typical hardness of 60 to 62 HRc
- _ improved compression strength up to 64 HRc
- _ well balanced wear/toughness combination


Z-MAX PM

Cobalt-alloyed, highly wear resistant and compression strength resistant PM steel

- _ typical hardness of 64 to 66 HRc
- _ excellent wear resistance due to more than 20% carbide fraction in hardened state

MICROSTRUCTURE COMPARISON OF CONVENTIONAL AND POWDER METALLURGICAL STEELS





Conventional steel

Powder metallurgical steel

CONVENTIONAL STEEL

Carbide bands and carbide clusters lead to inhomogeneous tool properties and reduced tool life.

POWDER METALLURGICAL STEEL

Homogeneous carbide distribution leads to isotropic tool properties and minimizing of distortions and increased tool life.

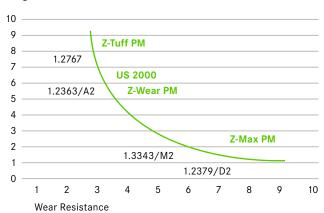
ALLOY DESIGN AND PROPERTY COMPARISON

С	Si	Mn	Cr	Мо	w	v	Co	Others
1,1	1,2	0.3	7,8	1,6	1,1	2,4	-	-
0,7	-	-	7,5	2,0	-	1,0	-	1,5 Ni
1,1	1,2	0,3	7,8	1,6	1,1	2,4	-	-
2,0	-	-	4,0	5,0	10,0	5,0	9,0	_
1,3	0,6	0,3	4,2	5,0	6,4	3,1	_	
1,3	0,6	0,3	4,2	5,0	6,4	3,1	8,5	-
1,4	0,5	0,3	4,2	5,3	5,5	4,0	-	-
1,6	0,3	0,3	4,0	-	12,0	5,0	5,0	-
	1,1 0,7 1,1 2,0 1,3 1,3 1,3 1,4	$\begin{array}{c ccccccccccccccccccccccccccccccccccc$	C Si Mn 1,1 1,2 0.3 0,7 - - 1,1 1,2 0,3 2,0 - - 1,3 0,6 0,3 1,3 0,6 0,3 1,4 0,5 0,3	C Si Mn Cr 1,1 1,2 0.3 7,8 0,7 - - 7,5 1,1 1,2 0,3 7,8 2,0 - - 4,0 1,3 0,6 0,3 4,2 1,3 0,5 0,3 4,2	C Si Mn Cr Mo 1,1 1,2 0.3 7,8 1,6 0,7 - - 7,5 2,0 1,1 1,2 0,3 7,8 1,6 2,0 - - 4,0 5,0 1,3 0,6 0,3 4,2 5,0 1,3 0,6 0,3 4,2 5,3	C Si Mn Cr Mo W 1,1 1,2 0.3 7,8 1,6 1,1 0,7 - - 7,5 2,0 - 1,1 1,2 0,3 7,8 1,6 1,1 0,7 - - 7,5 2,0 - 1,1 1,2 0,3 7,8 1,6 1,1 2,0 - - 4,0 5,0 10,0 - - 4,0 5,0 6,4 1,3 0,6 0,3 4,2 5,0 6,4 1,4 0,5 0,3 4,2 5,3 5,5	C Si Mn Cr Mo W V 1,1 1,2 0.3 7,8 1,6 1,1 2,4 0,7 - - 7,5 2,0 - 1,0 1,1 1,2 0,3 7,8 1,6 1,1 2,4 0,7 - - 4,0 5,0 - 1,0 1,1 1,2 0,3 7,8 1,6 1,1 2,4 2,0 - - 4,0 5,0 10,0 5,0 - - 4,0 5,0 6,4 3,1 1,3 0,6 0,3 4,2 5,0 6,4 3,1 1,4 0,5 0,3 4,2 5,3 5,5 4,0	C Si Mn Cr Mo W V Co 1,1 1,2 0.3 7,8 1,6 1,1 2,4 - 0,7 - - 7,5 2,0 - 1,0 - 1,1 1,2 0,3 7,8 1,6 1,1 2,4 - 1,1 1,2 0,3 7,8 1,6 1,1 2,4 - 2,0 - - 4,0 5,0 10,0 5,0 9,0 - - 4,0 5,0 6,4 3,1 - 1,3 0,6 0,3 4,2 5,0 6,4 3,1 8,5 1,4 0,5 0,3 4,2 5,3 5,5 4,0 -

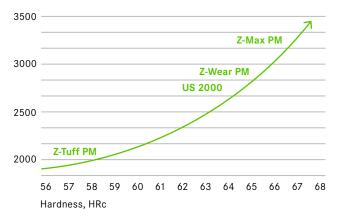
Typical analysis (standard values in mass-%)

WEAR RESISTANCE-TOUGHNESS COMPROMISE

Toughness



HARDNESS-COMPRESSION STRENGTH RATIO Compression strength, MPa



MECHANICAL PROPERTIES OF ZAPP SPECIAL STEELS COMPARED TO CONVENTIONAL AND POWDER METALLURGICAL GRADES Relative values



[®] CPM is a registered trademark of Crucible Industries, USA [®] ASP is a registered trademakr of Erasteel, France

CONTACT

TOOLING ALLOYS

Zapp Precision Metals GmbH Zapp-Platz 1 40880 Ratingen | Germany

Phone +49 2102 710-7200 Fax +49 2102 710-596 toolingalloys@zapp.com

The illustrations, drawings, dimensional and weight data and other information included in this brochure are intend-ed only for the purposes of describing our products and represent non-binding average values. They do not consti-t ute quality data, nor can they be used as the basis for any guarantee of quality or durability. The applications presented serve only as illustrations and can be construed neither as quality data nor as a guarantee in relation to the suit-ability of the material. This cannot substitute for compre-hensive consultation on the selection of our products and on their use in a specific application. The brochure is not subject to change control.

TA EM/E/01.2022